GLENORCHY CITY COUNCIL

Investigation into Pool Redevelopment and Alternative Options

Preferred Option

REV 3 | 21.10.2024



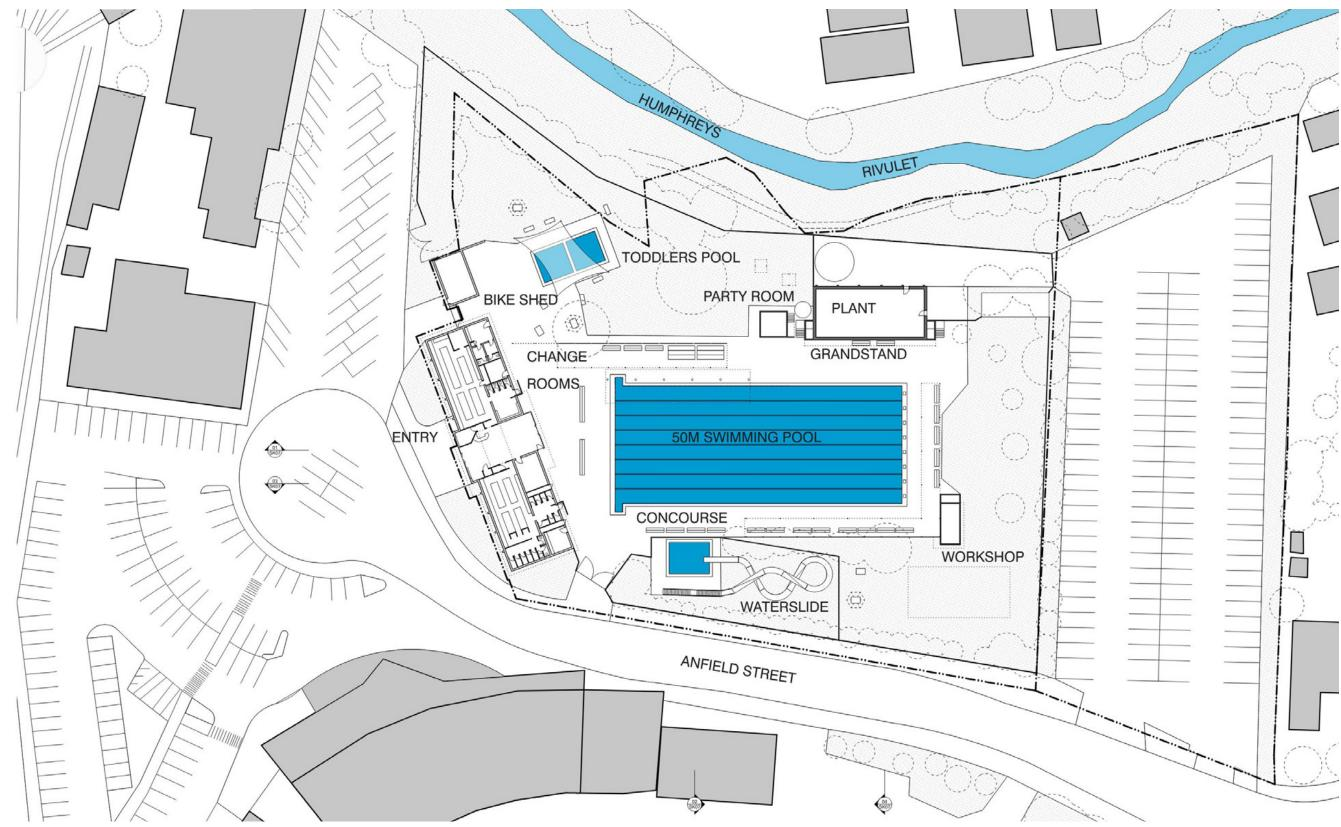




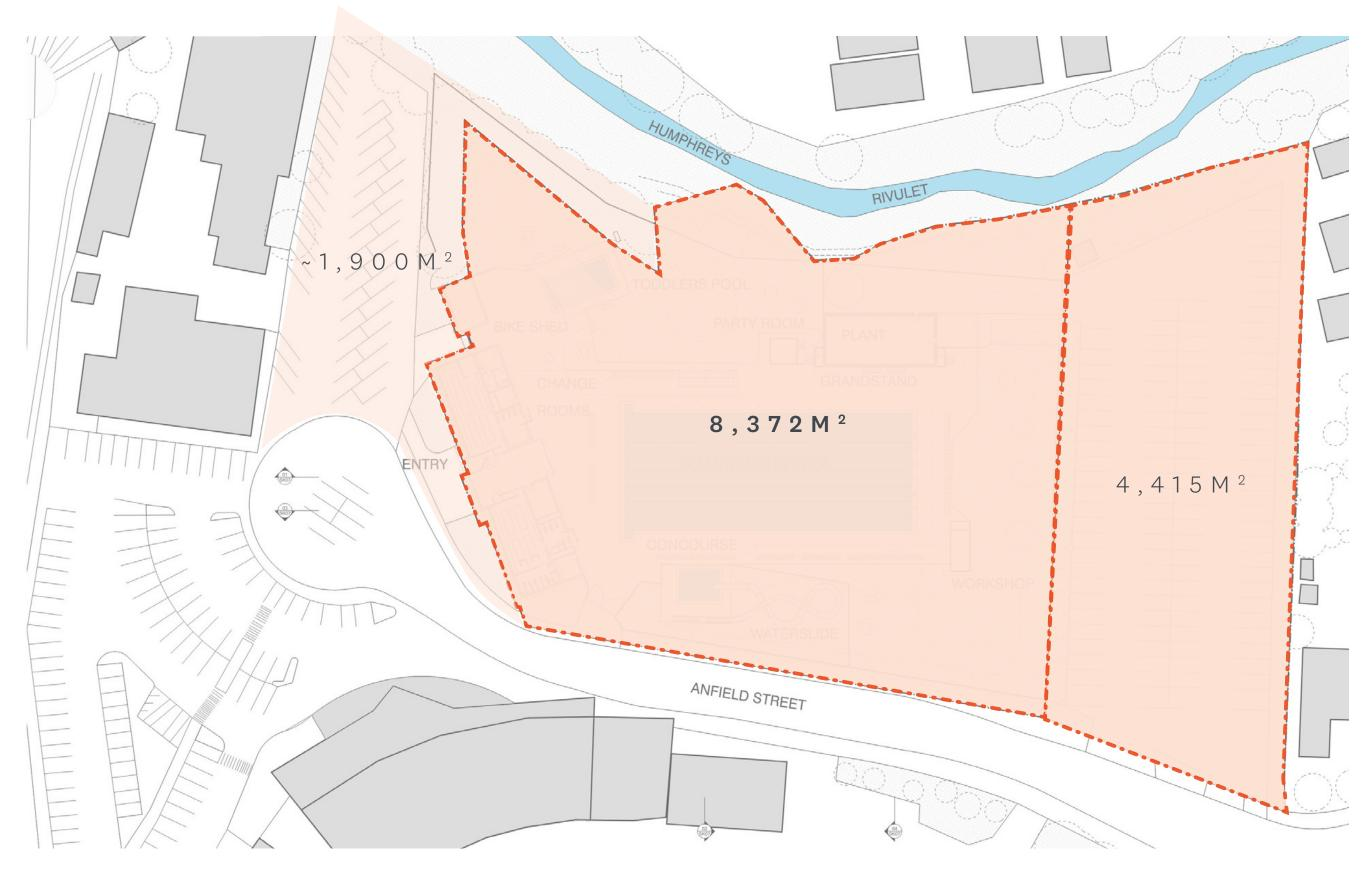


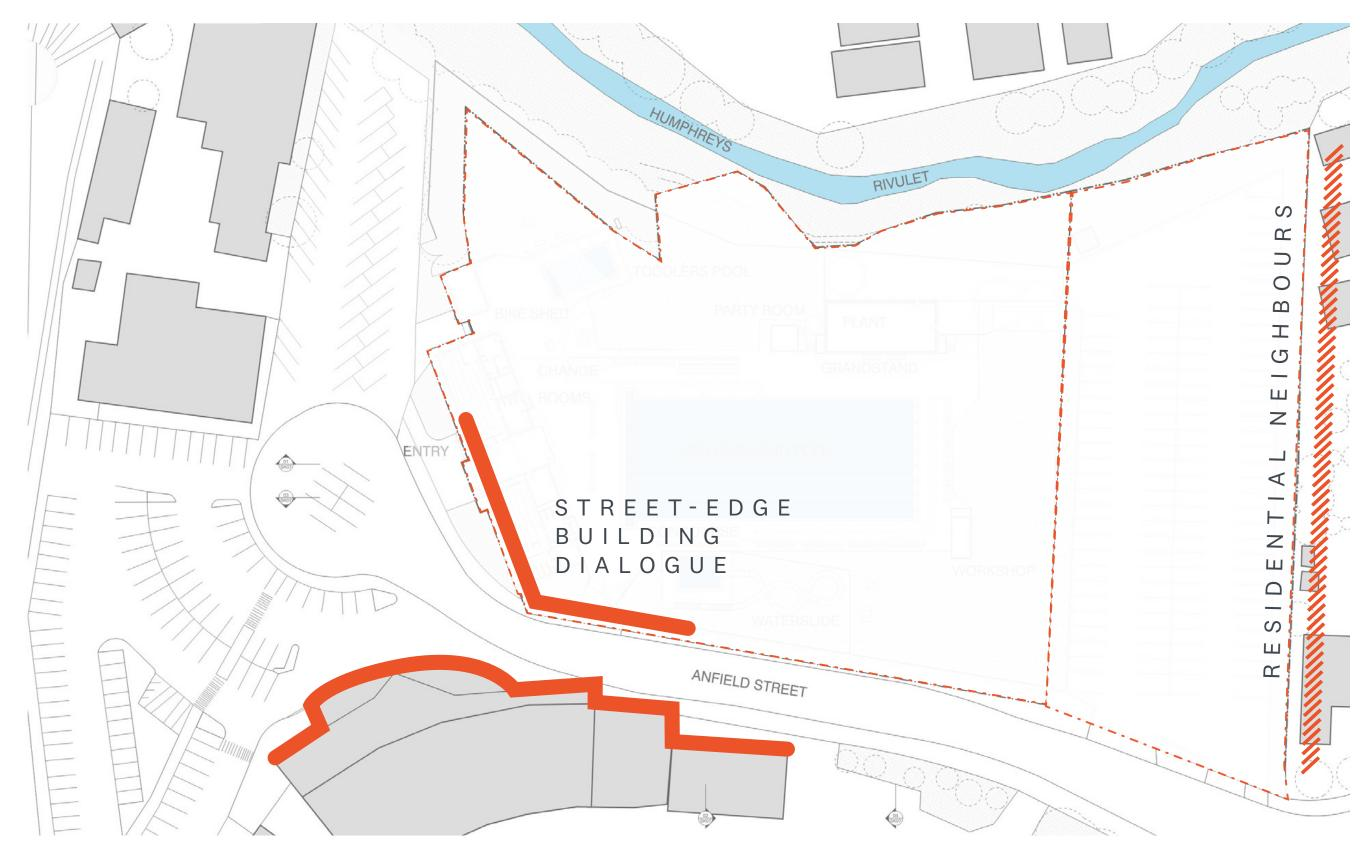


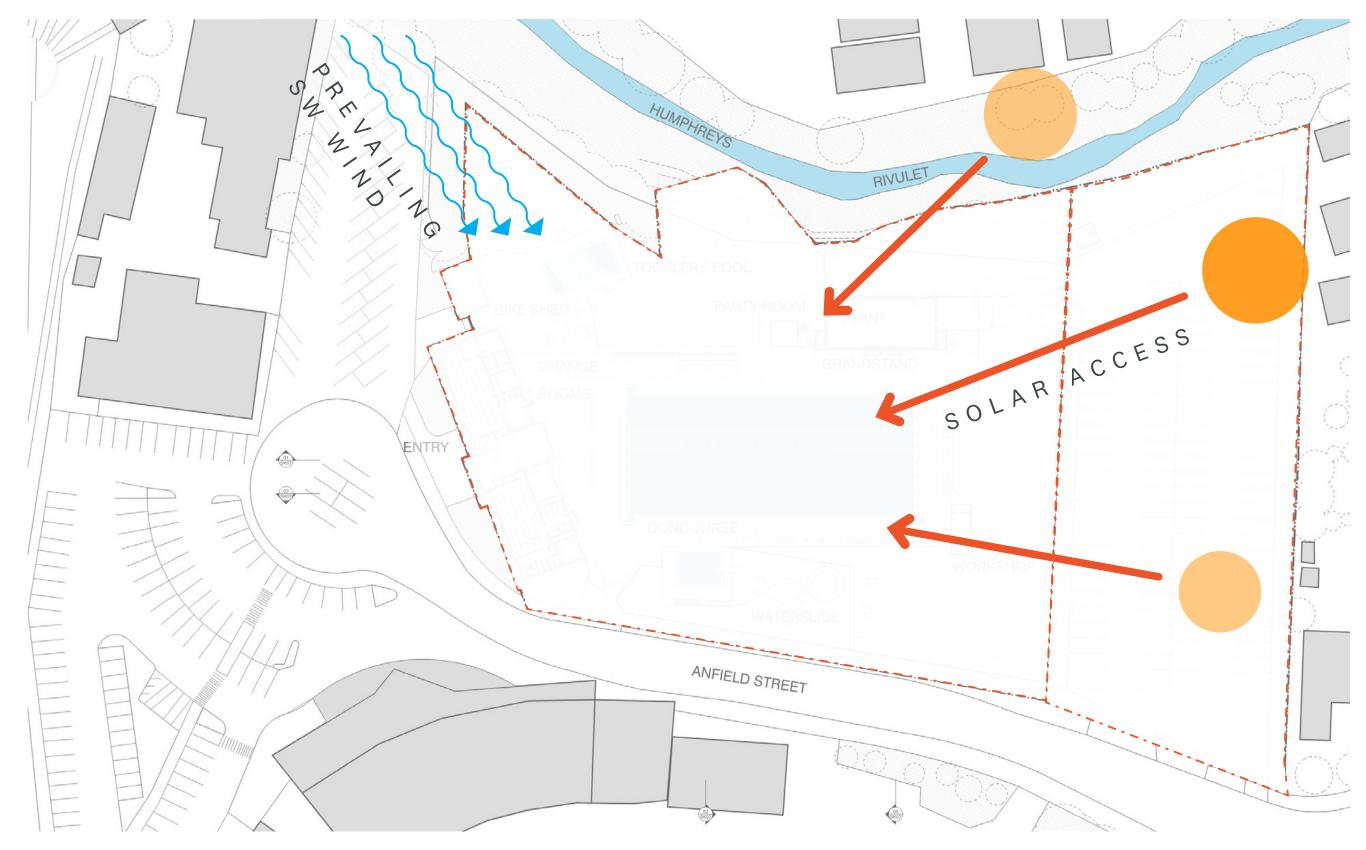
Existing Conditions

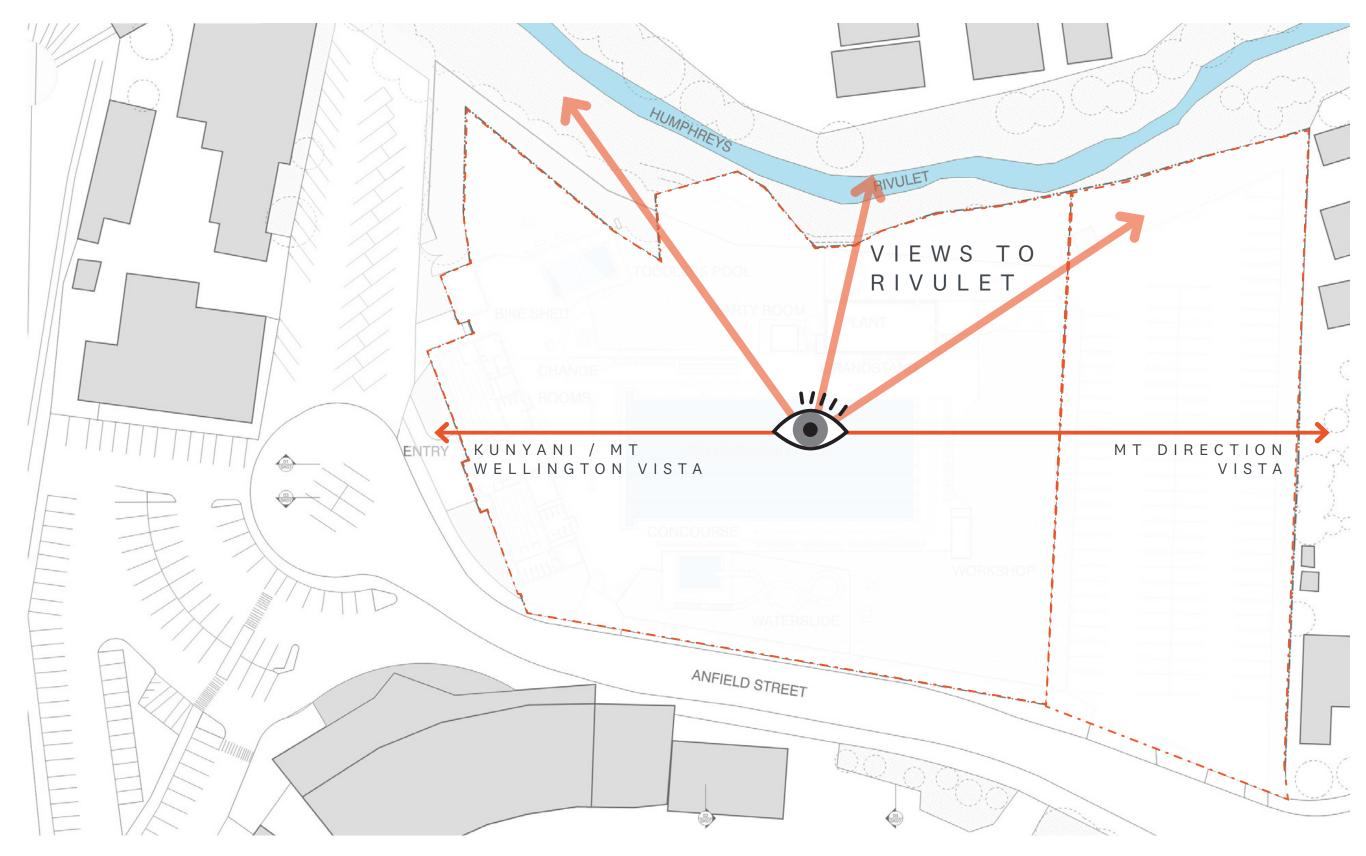


Site Extents

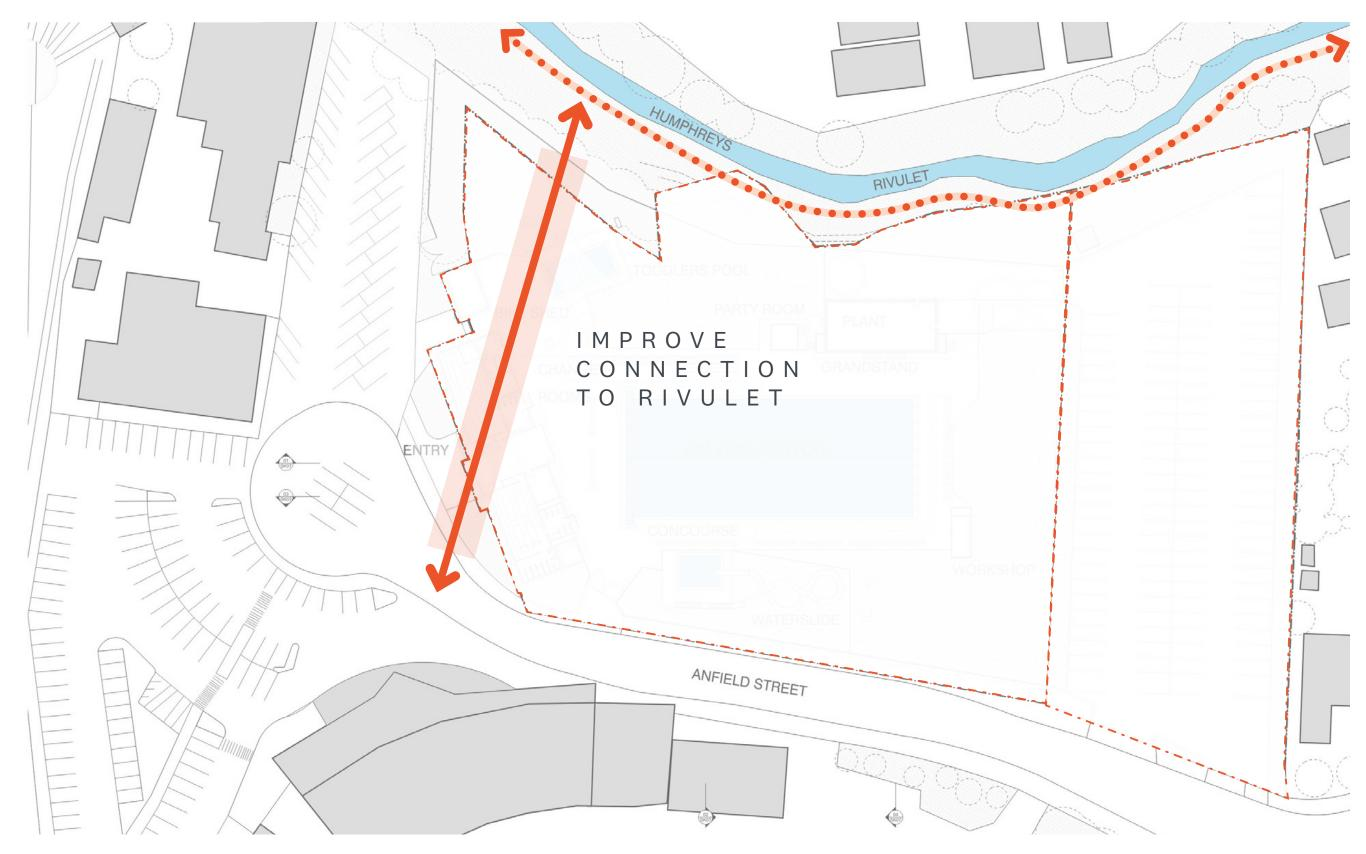


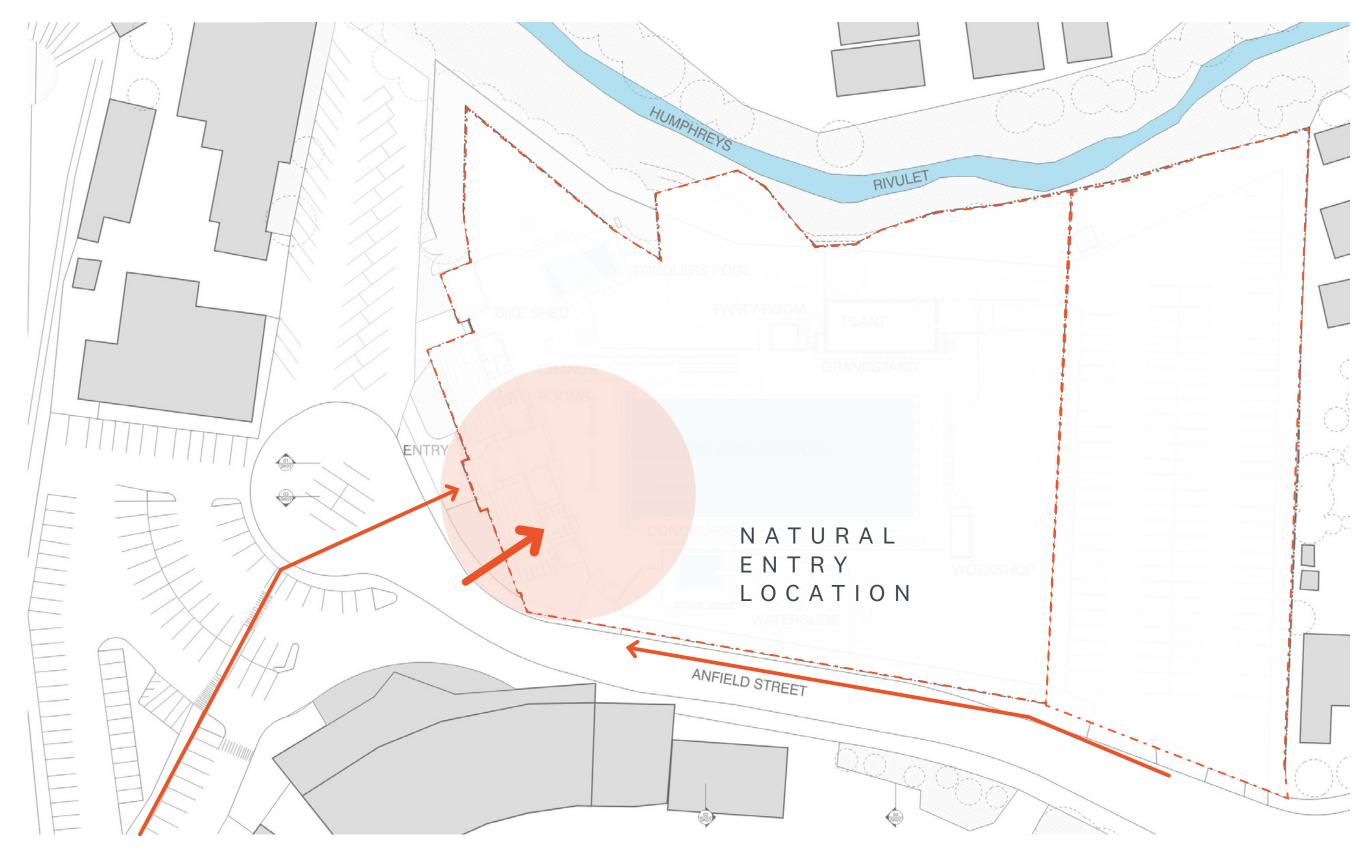


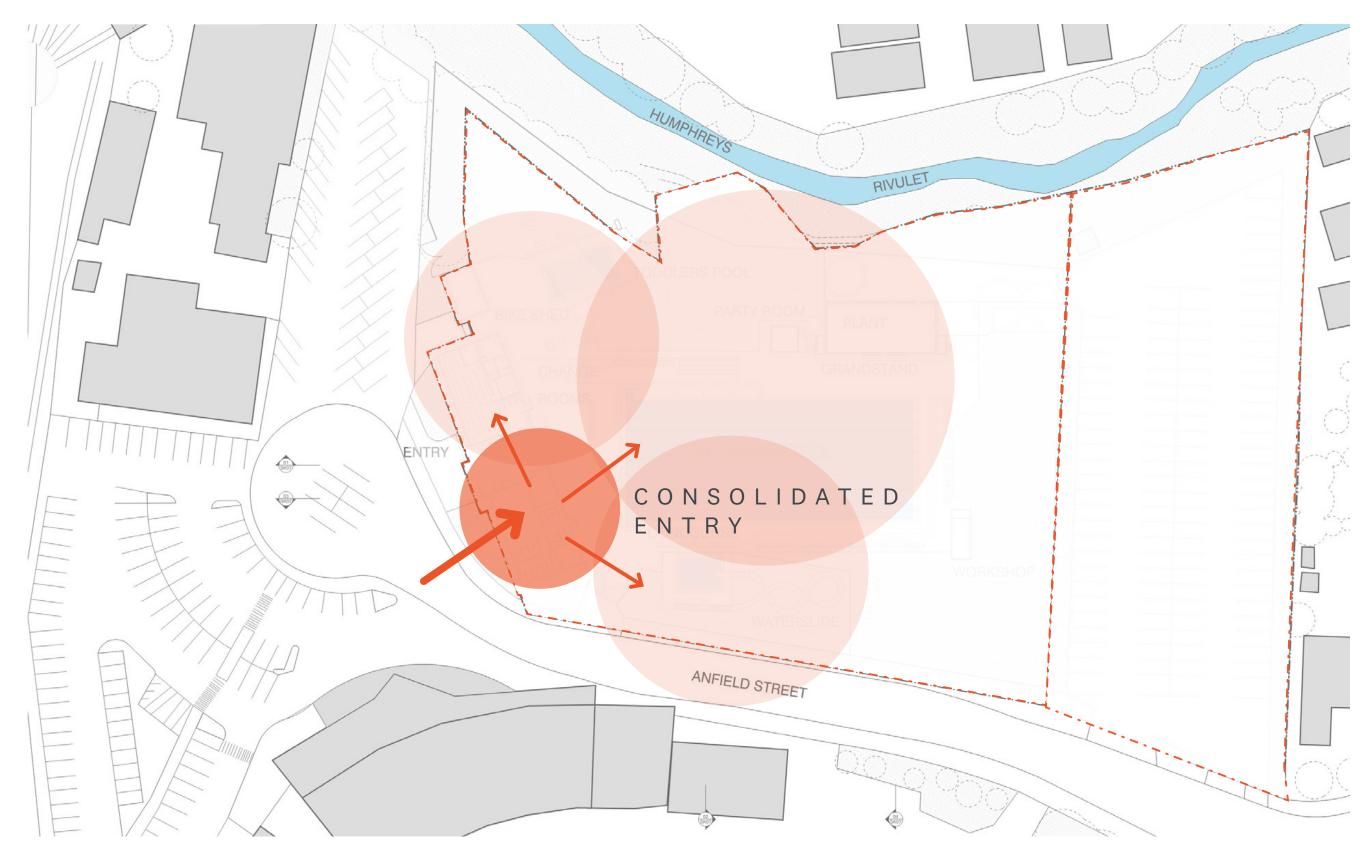












Option 4A - Larger Outdoor and Indoor Aquatic Facility with Health Club



Option 4A - Larger Outdoor and Indoor Aquatic Facility with Health Club

Brief

OUTDOOR AQUATICS	3,840 M 2
INDOOR AQUATICS	3,190 M 2
AQUATIC OPERATIONS	185 M ²
HEALTH AND FITNESS	1,595 M 2
GENERAL	900M ²
BACK-OF-HOUSE	1,310 M 2
ΤΟΤΑΙ	
	9,365M ²

Zone	#	Space	Area (m ²)	Performance Requirements	Element	Element Performance Requirements	Notes
cs	OA.1	Outdoor Area	3.500	Direct bus access and group entry.	Pool 1 - 50m pool	8 lanes. 2.5m widths.	
quati			2,500			Depth - 1.5m - 1.8m Swim wall. 25M (deep-end) + 24.6M arrangement	
or At						Ramp entry.	
Outdoor					Concourse		
0					Pool 2 - Splashpad or Slide		Youth/ activity focus
					Covered marshalling area	Shade shelter - dual use for leisure	
					Leisure Landscape	Suitable for picnics and long stays at the Centre	
						Consider ACROD equity	
					Storage elements	Pool blanket storage Pool equipment storage	
		Grandstand/ Spectator Area	200	Shaded. Concrete terraces.			
ł	OA.3	Outdoor Change	40	Wet change facilities			Small only - main facility indoor
ł	OA.4	Multi-Purpose Room 1	100	Use for swim club, staff training, meetings, hire-able			
		Total - External	3.700	Timing Room capability			
		Total - Internal	140				
	IA.1	Indoor Pool Hall 1	4.400	Nam fan hink anling. Annunkis tenstennet	Pool 3 - Lap Pool 25m	4 Em double Ant	What is minimum? 6 lanes
uatic	JAC 1	Indoor Pool Hall 1	1,400	Nom. 5m high ceiling. Acoustic treatment. Spectator/ observation areas.	Poor 3 - Lap Poor 25m	1.5m depth - flat. 8 lanes 2.5m Lane widths	Can these be amalgamated to be L shaped: 25m x 15m + 12.5 x 7.5m?
r Aq				Circulation. Access to stores.		2.5m Lane widths. Ramp entry.	25m x 15m + 12.5 x 7.5m?
Indoor				Pool deck showers. Drinking water station.	Pool 4 - Learn To Swim Pool (LTS)	20m x 12m pool (LTS pool)	
-	IA.2	Indoor Pool Hall 2	1,200	Direct access to outdoor aquatic.	Pool 5 - Leisure Pool	Flexible use edge and grip holes. Beach entry, zero-depth splash park, water play. Relationship	
			-	5m high ceiling. Acoustic treatment. Spectator/ observation areas.		with the outside area. Approx 650m2.	
				Circulation. Access to stores.			
	IA.4	Wellness Hall	230	Includes showers.	Pool 7 - Spa	16m2	
				Views and daylight. Outdoor access - outdoor shower similar to AFAC	Sauna	16m2	
					Steam Room	16m2	
		a i 101					
	IA.5	Change Village	360		Change Facilities	Aquatic change facilities (centrally located amongst aquatic area)	
					Open Family Village (open change area)	8m2 per cubicle and an open space with benches (to be located near LTS pool)	
					Locker Corridor	A space on the way to the change facilities	
					Changing Places	Direct hoist access into Warm Water Pool	
		Total	3,190				
			5,180				
ions	AO.1	Aquatic Duty Manager Office	20	To oversee as much water as possible. Computer network access, PA system, CCTV & big screen television			
berati	AO.2	Storage - Pool Equipment	100	Company network access, FA system, CCTV & DIS SCIENT BREVISION			
tic Op		Storage - Learn to Swim	50				
Aquati		First Aid Room				<u> </u>	
	AU.4			Consider ambulance access. Visible from Duty Manager Office.			
		Total	185				
655	HF.1	Level 1 Circulation/ Flex training space/ Waiting Area	190				Can be on level 1
L Fith							
h and	HF.1	Gym	920				
Health		Gum Balcony (external)	50			l	
-		Gym Balcony (external)					
		Gym Store	60				
	HF.3	Appraisal Room 1	10				
	HF.5	Reception Point	10	Additional to the Gym area Power points, network access – smart cabling			
	HF.6	Supervisor Office	10	Access to reception desk/foyer area			
	HF.7	Gym Toilets	30				
		Group Fitness 1/ Multipurpose Room	200				
						L	
	HF.10	GF1 Store	25				
		Group Fitness 2	80				
	HF.17	First Aid Room	10				
		Total	1,595				
~	GE 1	Foyer and Circulation	320				
Facility							
ole		Stair and Lift	40				
/ Whe	GE.3	Reception	60				
neral	GE.4	Public Amenities	50				
Gen	GE.5	Administration	60	Flexible workplace for all staff			
		Staff Room and Kitchenette		Away from the front reception area, toilets, kitchenette and lockers.			
						<u> </u>	la anasha anasilandQ
	GE.7		100				Is creche required?
		Creche - Outdoor Play	60				
	GE.9	Creche Store	60				
	GE.10	Food & Beverage	100	Kichen, Servery, Seating Area			
	GE.11	Retail/ Pro-Shop		Access from foyer			
		Total	900				
sions	OP.1	Control Room	50	Air conditioning, CCTV, BMS, Weather Station (for wind direction and temp inside and out).			
perat	OP.3	Laundry	10	*			
and Ope	OP.4	Pool Plant	600	External access – High roller door.		+	
-of-House				Balance tanks (underground), Pool Plant, Air Handling / Chemical etc. Needs to be insulated and good ventilation. Flooring should be non-slip			
				Concrete with good drainage. Chlorine gas storage.			
				A wash down area plus storage for pool cleaners (10sqm) Can be incorporated in the 900sqm.			
- X - 1				Consider generator locations.			
Back	OP.5	Pool Heating	100	Space for Geothermal Plant Equipment and Backup Gas Heating for Pool Bodies			
Bat		Building Plant and Maintenance	550	Allowance - Includes Fire tanks and pumps, electrical and communications			Can be on level 1
Bac	OP.6		1	infrastructure, and mechanical services			
Bat	OP.6	Total - Internal	1,310				
Bac		Total - Internal Maintenance Compound	1,310	Plant support areas, loading bays, etc. Requires external arcess. Haz Mat Arec			
Bak	OP.7		1,310	Plant support areas, loading bays, etc. Requires external access. Haz Mat Area Bus bays			
Bac	OP.7	Maintenance Compound	1,310				

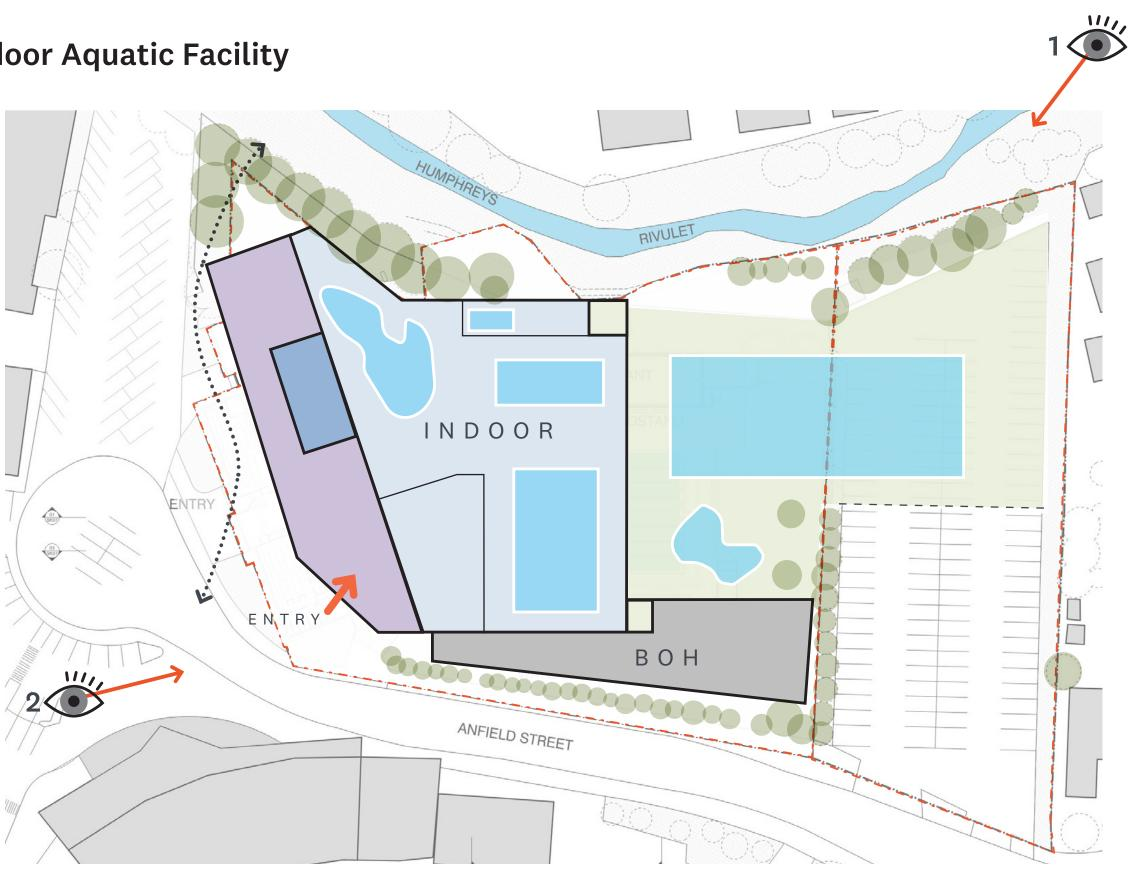
Option 4 - Larger Outdoor and Indoor Aquatic Facility Planning Diagram

1. AERIAL VIEW - NORTH



2. STREET VIEW - SOUTH





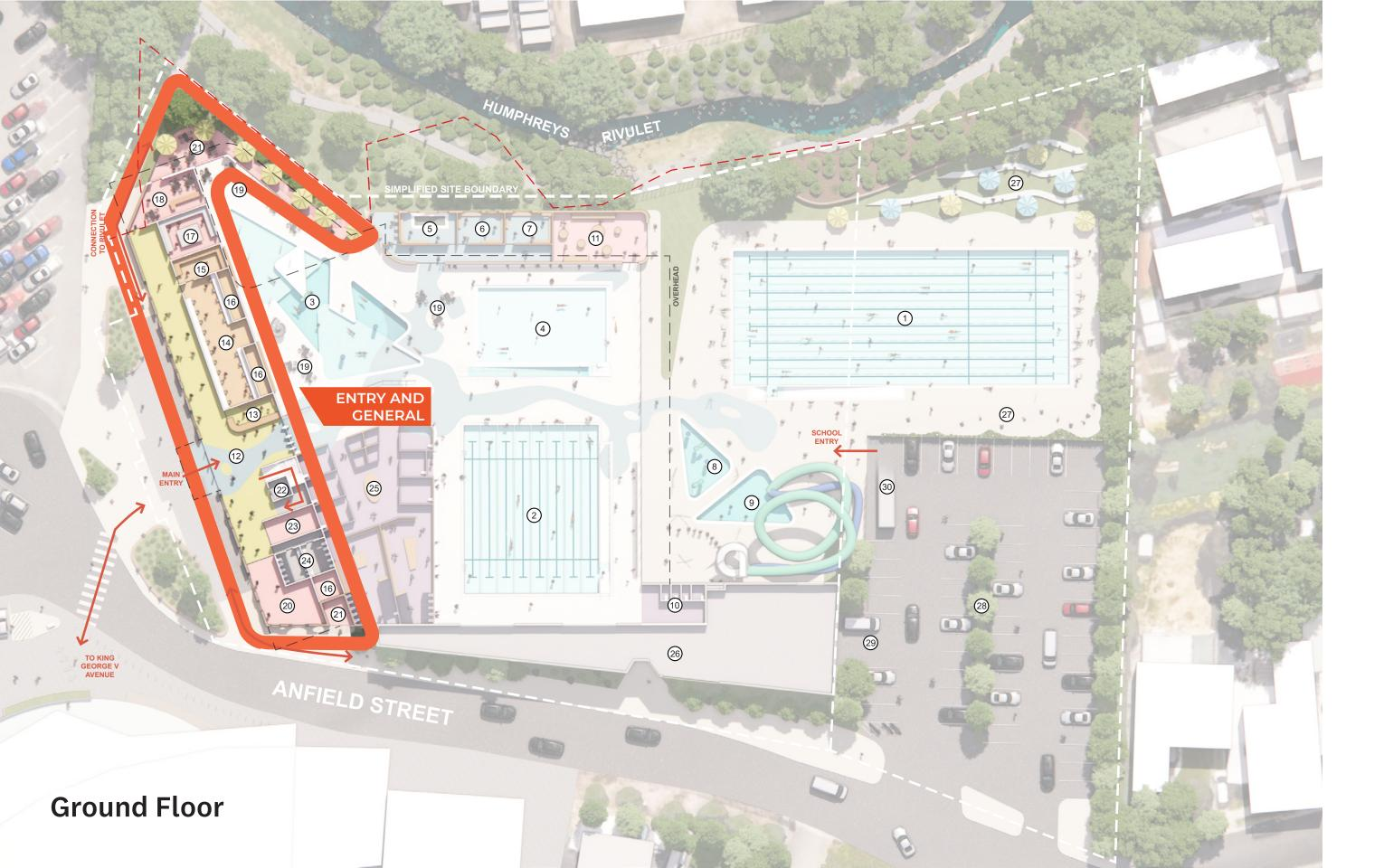
Planning and Design





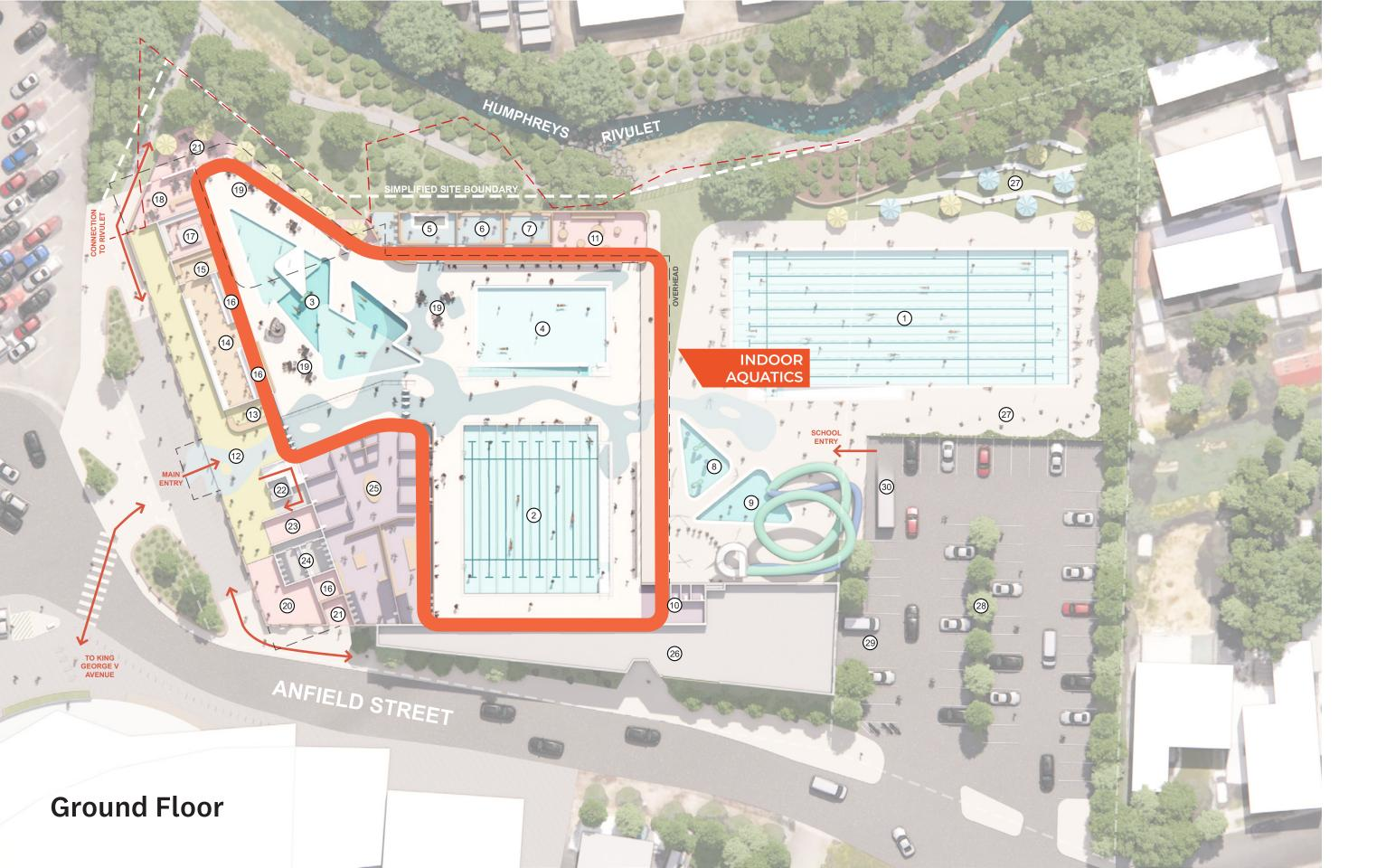
- ① Outdoor 50-metre Pool
- 2 Indoor 25-metre Pool
- 3 Leisure Pool
- 4 Learn to Swim Pool
- (5) Spa
- 6 Sauna
- ⑦ Steam Room
- 8 Outdoor Splashpad
- Outdoor Leisure & Slide
- 1 Outdoor Change & Showers
- 1 Multi-Purpose Room
- 12 Foyer & Circulation
- 13 Reception
- (14) Administration
- (15) Staff Room & Kitchenette
- 16 Store
- 17) Cafe Kitchen
- 18 Cafe
- 19 Cafe Seating
- O Creche / Commercial
- 2 Commercial Outdoor
- 2 To First Level Health Club
- 23 Retail
- 4 Public Amenities
- 5 Change Village
- 6 Building Services
- 27 Terraced Seating
- 8 Carparking
- Services Loading Bay
- 3 Bus Drop-Off Zone





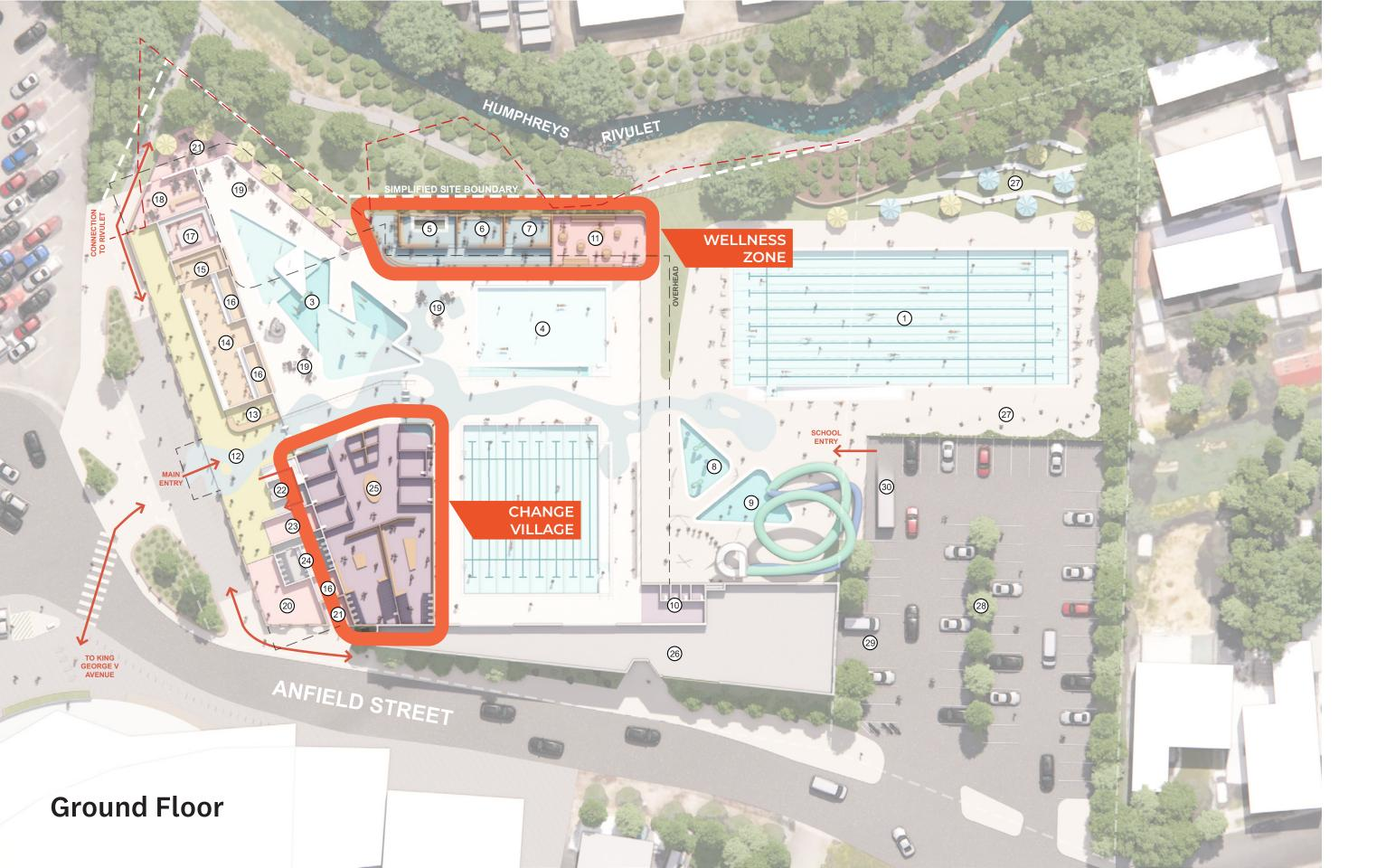
- 1 Outdoor 50-metre Pool
- 2 Indoor 25-metre Pool
- 3 Leisure Pool
- 4 Learn to Swim Pool
- (5) Spa
- 6 Sauna
- ⑦ Steam Room
- 8 Outdoor Splashpad
- Outdoor Leisure & Slide
- 1 Outdoor Change & Showers
- 1 Multi-Purpose Room
- 12 Foyer & Circulation
- 13 Reception
- (14) Administration
- (15) Staff Room & Kitchenette
- 16 Store
- T Cafe Kitchen
- 18 Cafe
- 19 Cafe Seating
- O Creche / Commercial
- 2 Commercial Outdoor
- 2 To First Level Health Club
- 23 Retail
- 4 Public Amenities
- 5 Change Village
- 6 Building Services
- 27) Terraced Seating
- 8 Carparking
- Services Loading Bay
- 3 Bus Drop-Off Zone





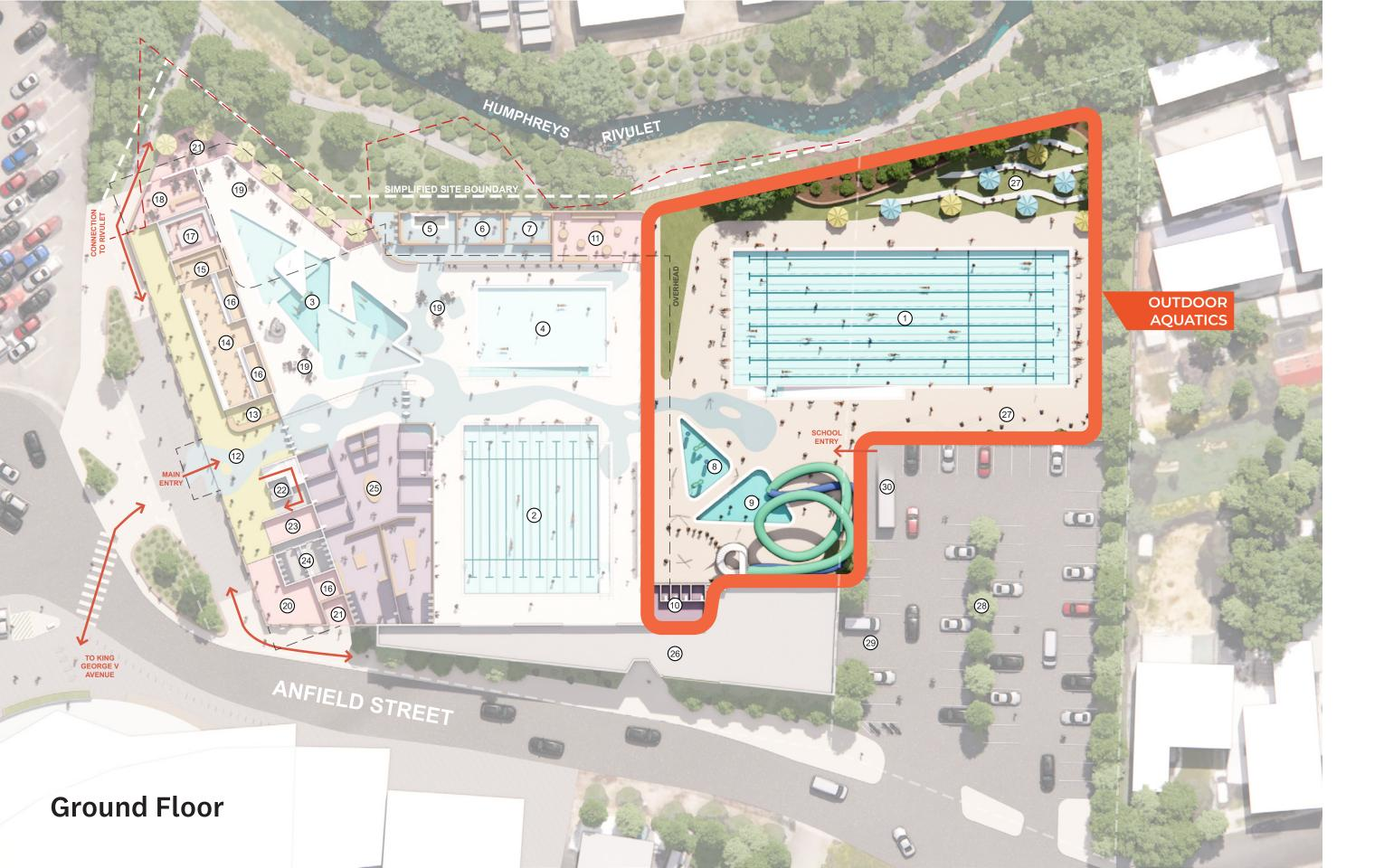
- ① Outdoor 50-metre Pool
- 2 Indoor 25-metre Pool
- 3 Leisure Pool
- 4 Learn to Swim Pool
- (5) Spa
- 6 Sauna
- ⑦ Steam Room
- 8 Outdoor Splashpad
- Outdoor Leisure & Slide
- 1 Outdoor Change & Showers
- 1 Multi-Purpose Room
- 12 Foyer & Circulation
- 13 Reception
- (14) Administration
- (15) Staff Room & Kitchenette
- 16 Store 17 Cafe Kitchen
- 18 Cafe
- (19) Cafe Seating
- 20 Creche / Commercial
- 2 Commercial Outdoor
- 2 To First Level Health Club
- 23 Retail
- 4 Public Amenities
- 5 Change Village
- 6 Building Services
- 27) Terraced Seating
- 8 Carparking
- 29 Services Loading Bay
- 3 Bus Drop-Off Zone





- ① Outdoor 50-metre Pool
- 2 Indoor 25-metre Pool
- 3 Leisure Pool
- 4 Learn to Swim Pool
- (5) Spa
- 6 Sauna
- ⑦ Steam Room
- 8 Outdoor Splashpad
- Outdoor Leisure & Slide
- 1 Outdoor Change & Showers
- 1 Multi-Purpose Room
- 12 Foyer & Circulation
- 13 Reception
- (14) Administration
- (15) Staff Room & Kitchenette
- 16 Store 17 Cafe Kitchen
- 18 Cafe
- (19) Cafe Seating
- 20 Creche / Commercial
- 2 Commercial Outdoor
- 2 To First Level Health Club
- 23 Retail
- 4 Public Amenities
- 5 Change Village
- 6 Building Services
- 27) Terraced Seating
- 8 Carparking
- 29 Services Loading Bay
- 3 Bus Drop-Off Zone






- 1 Outdoor 50-metre Pool
- 2 Indoor 25-metre Pool
- 3 Leisure Pool
- 4 Learn to Swim Pool
- (5) Spa
- 6 Sauna
- (7) Steam Room
- 8 Outdoor Splashpad
- Outdoor Leisure & Slide
- 1 Outdoor Change & Showers
- 1 Multi-Purpose Room
- 12 Foyer & Circulation
- 13 Reception
- (14) Administration
- (15) Staff Room & Kitchenette
- 16 Store
- 17) Cafe Kitchen
- 18 Cafe
- 19 Cafe Seating
- O Creche / Commercial
- 21 Commercial Outdoor
- 2 To First Level Health Club
- 23 Retail
- 4 Public Amenities
- 5 Change Village
- 6 Building Services
- 27) Terraced Seating
- 8 Carparking
- Services Loading Bay
- 3 Bus Drop-Off Zone





- ① Outdoor 50-metre Pool
- 2 Indoor 25-metre Pool
- 3 Leisure Pool
- 4 Learn to Swim Pool
- (5) Spa
- 6 Sauna
- ⑦ Steam Room
- 8 Outdoor Splashpad
- Outdoor Leisure & Slide
- 1 Outdoor Change & Showers
- 1 Multi-Purpose Room
- 12 Foyer & Circulation
- 13 Reception
- (14) Administration
- (15) Staff Room & Kitchenette
- 16 Store
- 17) Cafe Kitchen
- 18 Cafe
- 19 Cafe Seating
- O Creche / Commercial
- 2 Commercial Outdoor
- 2 To First Level Health Club
- 23 Retail
- 4 Public Amenities
- 5 Change Village
- 6 Building Services
- 27 Terraced Seating
- 8 Carparking
- Services Loading Bay
- 3 Bus Drop-Off Zone





- 1 L1 Arrival
- 2 Circulation
- ③ Public Amenities
- (4) Gym Reception
- 5 Gym Staff Office / Consult
- 6 Gymnasium Cardio
- ⑦ Gymnasium Weights
- 8 Gymnasium Functional Training
- (9) Group Fitness Room 1
- (1) Group Fitness Room 2
- 11 Store
- 12 Balcony
- (13) Void View to Ground Level
- (14) Building Services
- 15 Photovoltaic Array







STRONG CONNECTION TO HUMPHREY'S RIVULET

The location of the pool directly adjacent Humphreys Rivulet is a reminder of the Country continuum that exists, connecting kunyani / Mt Wellington to timtumili minanya / River Derwent through waterways that flow from the Mountain to the River.

The building's low lying form, it's 'carved' treatment and framed views of the outdoors and landscape enables the contextual embrace by its natural surrounds to be amplified.

Embedded within the Glenorchy neighbourhood and defined by the impressive presence of the natural environment - near and far, the project reinvents the Glenorchy War Memorial Pool offering leisure and fitness facilities that propel the facility into a new age of wellbeing and social belonging.

The proposal will build upon the idea of its status as a memorial while being shaped by the local community. The intent is to explore how these two concepts underpin a relevant and meaningful outcome. This leads to a new spatial and ecological sensibility without erasing its connections to the past. STRONG CONNECTION TO HUMPHREY'S RIVULET





NEW LANDSCAPE AND VIEWS TO RIVULET

From an ecological point of view, porosity within and at the edges of the development will create connections with Humphreys Rivulet and amplify the important vistas that link the site to kunyani / Mt Wellington, timtumili minanya / the River Derwent through to Mt Direction, generating a unique identity, unlike any other place in the world.

BUILDING FORM CARVED FOR

OF MT WELLINGTON

/IEWS

<u>ממתותות מתור</u>נו

NEW LANDSCAPE AND VIEWS TO RIVULET





Activities located within the development will expand services that encourage social engagement, wellbeing, fitness, competitions, play, pool leisure while also providing a place to meet. The proposed buildings focus on bringing the outdoors in and will be informed by the original memorial purpose through heightening a sense of reflection and acknowledging therapeutic power of water (for healing and wellbeing). Its memorial presence invites both an introverted and monumental approach. From the perspective of the active participant, it places the swimmer, families, social and playful encounters and fitness gurus at the forefront.



The new Glenorchy Wall Memorial Pool will be shaped by the local community and its unique natural environment. The local community will feel it's their place - they belong.

and the second

in the and the second

مىرىدىدىد**ىدىد**